
<u> </u>	دی ا	 111	







LAYOUT SHOWN AS

Keying Shown as example

CHARACTERISTICS

ယ

 \sim

-Mass

BASIC SERIES:

SHELL SIZE : 25

Н

SHELL TYPE : Square Flange Receptacle

CONTACT TYPE : Standard Crimp Contact

PLATING : W = Olive drab Cadmium

-Standard : Based on MIL-DTL-38999 Series III

-Shell Material	: Aluminium		
-Shell Plating	: Olive drab Cadmium		
-Insulator	: Thermoplastic		
-Contacts	: Copper Alloy		
-Seals & Grommet	: Silicon Elastomer		
-Contact Plating	: Gold over copper Alloy 0.8µm minimum		
-Durability	: 500 Mating cycles		
-Delivered with Souriau contacts and Accessories			
-Temperature Range	: -65°C to +175°C		
-Salt Spray	: 500 hours		

: 106.67 g ± 10%

8D 0

G

25

W

08

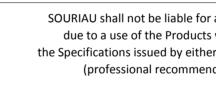
S

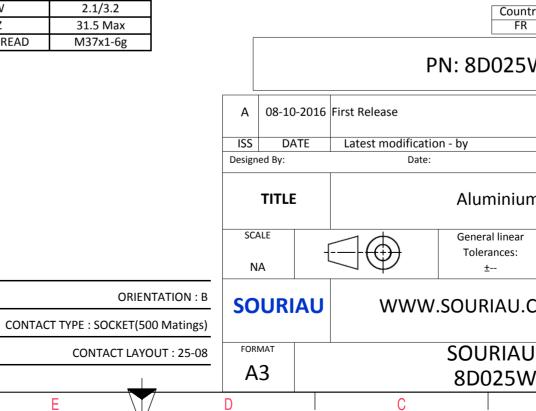
F

В

Connector dimension			
Dim	Nominal		
Р	3.91±0.2		
РР	6.15±0.2		
R1	38.1		
R2	34.93		
S	46±0.3		
V	20.07+0/-1.25		
W	2.1/3.2		
Z	31.5 Max		
VV THREAD	M37x1-6g		

Е





	ω		A		
		}			4
AS EXA	AMPLE				3
s which er of t indatic untry FR	non-conformit ch does not co che Parties or to on, technical n Jurisc	mply with by a third par	ty		2
<u> </u>	0050			MOD Nº	-
		CUSTOME	R DRAWING	MOD N°	
um	n Receptacle 8D series				
ar :	NPRDS / PROJECT 859				
	This document is the property of				
	COM SOURIAU it must not be reproduced or communicated without permission				
	DRG N°			SHEET	
WC	08SB-C		٨	1/2	J
	В	I	А		

	T	۵	н т	m	D		0	
		Contact Layout					Ра	nel Cutout
4						SQUARE FLANGE REC REAR MO		ž
	Conta positi ID A B C C D E F	on X-avis Y-avis (mm) (mm) 000 (0.00)426 (10.62) +.333 (8.46) +266 (6.76) +.415 (10.54)095 (2.41) +.185 (4.70)384 (9.75) 415 (10.54)095 (2.41)					ØA	<u>'T</u>
ىن	size ment no. contacts con						Dim ØA ØAA R1 ØT	
						due t the Specif	U shall not be lial to a use of the Pro fications issued by professional reco	oducts whi y either of
N							PN: 80	Country FR
					A 0 ISS Designed	1		
					SCALE		Gener	ninium al linear rances:
_					NA SOU			±
					FORMAT A3			RIAU)25W(
	Н	G	F	E	D		С	

