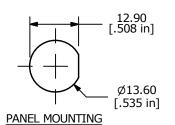
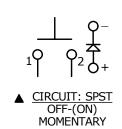
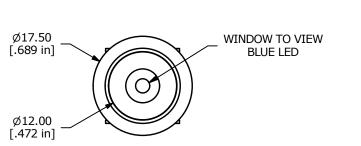
SHEET 1 OF 1









•	LED PARAMETER	FORWARD	FORWARD VOLTAGE	LUMINOUS
-	LED PARAMETER	CURRENT	@ 20mA	INTENSITY
	UNITS	mA	V	mcd
	BLUE	20	3.1 - 3.6	580

NOTE:

- 1. ALL DIMENSIONS IN MM [INCH]
- 2. GENERAL TOLERANCE: X.X=±0.4 X.XX=±0.25
- 3. TERMINAL NUMBERS FOR REF ONLY
- 4. CIRCUIT: SPST OFF-MOMENTARY ON
- 5. CONTACT MATERIAL: Gold over SILVER
- ▲ 6. RATING: 125mA @ 125 VAC
 - 100mA @ 50 VDC
 - 7. ELECTRIC LIFE: 500,000 CYCLES AT FULL LOAD
 - 8. CONTACT RESISTANCE: 50 milli-OHM max. (INITIAL)
 - 9. INSULATION RESISTANCE: 1,000 MEGA-OHM min. @ 500VDC.
- 10. DIELECTRIC STRENGTH: 1,000 VAC rms.
- 11. OPERATING FORCE: 350 gf +/- 150 gf
- 12. OPERATING TEMPERATURE: -30°C TO +85°C.
- 13. CONTACT BOUNCE: 10ms MAX.
- ▲ 14. TRAVEL: 1.5mm
 - 15. PANEL THICKNESS RANGE: 1.5 4.0 mm.
 - 16. ▲ DENOTES CRITICAL PARAMETER.
 - 17. 2011/65/EU (ROHS) COMPLIANT
- ▲ 18. HARDWARE INCLUDED:
 - 1. T081100 RUBBER SEAL (1)
 - 19. SEAL RATING: IP67 AT THE FRONT PANEL

ACTUATOR: COLOR BLACK 15.10 [.594 in] SHORT LED LEAD	HOUSING: BLACK 1.0 [.04] THICK RUBBER SEAL	5.00 [.197 in]	2.00 [.079 in]
CATHODE (-) 5.00 [.197 in] 2.80 [.1051 in]		5.08 [.200 in]	.50 [.020 in]

Е	22443	ADDED BOTTOM VIEW	8/12/16	MJR
D	21595 CHANGE NOTE 19: IP67 WAS IP		9/25/14	EBP
REV	PCR NO	DESCRIPTION	DATE	BY

THE INFORMATION CONTAINED IN THIS DOCUMENT IS PROPRIETARY TO E-SWITCH AND IS NOT TO BE COPIED OR TRANSFERRED

	E+SWITCH®				
TITLE RP8100B1M1CEBLKBLKBLU					
	SCALE 3:2	DATE 4/24/2009	DR BLR	DWG ST081041	REV E