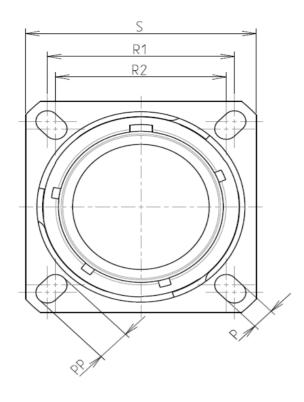

т	۵	п –	m	0







LAYOUT SHOWN AS

Keying Shown as example

CHARACTERISTICS

ယ

 \sim

-Standard : Based on MIL-DTL-38999 Series III

-						
	-Shell Material	: Stainless Steel				
	-Shell Plating	: Nickel				
	-Insulator	: Thermoplastic				
	-Contacts	: Copper Alloy				
	-Seals & Grommet	: Silicon Elastomer				
	-Contact Plating	: Gold over copper Alloy $0.8 \mu m$ minimum				
	-Durability	: 500 Mating cycles				
	-Delivered with Souriau contacts and Accessories					
	-Temperature Range	: -65°C to +200°C				

8D 0

G

25

S

90

S

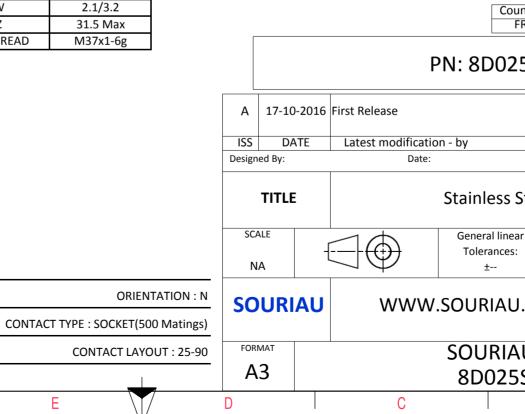
F

Ν

Connector dimension				
Dim	Nominal			
Р	3.91±0.2			
PP	6.15±0.2			
R1	38.1			
R2	34.93			
S	46±0.3			
V	20.07+0/-1.25			
W	2.1/3.2			
Z	31.5 Max			
VV THREAD	M37x1-6g			

Е

SOURIAU shall not be liable for due to a use of the Products the Specifications issued by either (professional recomment



-Salt Spray : 500 hours BASIC SERIES:

PLATING : S = Nickel

Н

SHELL SIZE : 25

SHELL TYPE : Square Flange Receptacle

CONTACT TYPE : Standard Crimp Contact

σ		A				
				4		
S EXAMPLE				3		
any non-conformity or damage which does not comply with of the Parties or by a third party adation, technical notice.)						
Intry Jurisc	liction & Cont Not Listed			2		
5S90SN						
	CUSTOMF		MOD N°			
Steel Recepta	eel Receptacle 8D series					
ar	NPRDS / PROJECT					
	859					
J.COM This document is the property of SOURIAU it must not be reproduced or communicated without permission						
	1		SHEET			
S90SN-C		Α	1/2	J		
U	I	Γ				

-	<u>т</u>	۵	וד-	m		0	
		Contact Layout				Pa	anel Cutout
4		$ \begin{array}{c} \begin{array}{c} \begin{array}{c} \begin{array}{c} \begin{array}{c} \end{array} \\ \end{array} \\ \end{array} \\ \end{array} \\ \begin{array}{c} \end{array} \\ \end{array} \\ \end{array} \\ \end{array} \\ \begin{array}{c} \end{array} \\ \end{array} \\ \end{array} \\ \end{array} \\ \begin{array}{c} \end{array} \\ \end{array} \\ \end{array} \\ \end{array} \\ \begin{array}{c} \end{array} \\ \end{array} $			٨	SQUARE FLANGE RECEPTACLE (TYPE 0)	
	Contact position ID Locatic (mm) A +.065 (1.65) B +.275 (6.99) C +.490 (12.45) E +.531 (13.49) F +.531 (13.49) G +.420 (10.67) H +.420 (12.45)	Y-axis (mm) Contact position ID X-axis (mm) Y-axis (mm) +.533 (13.54) a +.404 (10.26) +.125 (3.18) +.466 (11.84) b +.437 (11.10) +.000 (0.00) +.337 (18.56) c +.404 (10.26) 125 (3.18) +.227 (5.77) d +.314 (17.98) 221 (5.61) +.093 (2.26) e +.245 (6.22) 337 (8.56) 227 (5.77) g +.000 (0.00) 395 (10.03) 337 (8.56) h 136 (3.45) 424 (10.77)			£ 22 −	ØA	ă <u>7</u>
ယ	$\begin{array}{c} {\sf K} & + 0.65(1.65) \\ {\sf L} & - 0.65(1.85) \\ {\sf M} &275(6.99) \\ {\sf N} &275(6.99) \\ {\sf P} &490(12.45) \\ {\sf R} &531(13.49) \\ {\sf S} &531(13.49) \\ {\sf T} &490(12.45) \\ {\sf U} &200(12.45) \\ {\sf U} &275(6.99) \\ {\sf W} &065(1.85) \\ {\sf X} & + .136(3.45) \\ {\sf Y} & + .245(6.22) \\ {\sf Y} & + .245(6.22) \\ {\sf Y} & + .245(6.22) \end{array}$	$\begin{array}{c c c c c c c c c c c c c c c c c c c $				Dim ØA ØAA R1 ØT	
	size ment no. contacts co 25 -90 4	Size ontacts Service rating Contact location Standard contact 8 e note) Twinax W. Z M39029/90-529 M39029/91-530 16 I Y, X, X, AA M39029/58-364 M39029/56-352 20 I All others M39029/58-363 M39029/56-351	2			SOURIAU shall not be lia due to a use of the Pr the Specifications issued b (professional reco	oducts whi y either of
N						PN: 8	Country FR D025S
					A 17-10-20 ISS DATE Designed By:	16 First Release Latest modification - by Date:	
_ _					TITLE SCALE NA	Gener Gener	less Ster ral linear grances:
					SOURIA	U WWW.SOUF	RIAU.CO
				_	FORMAT A3		JRIAU 025S9
	Н	G	F	E	D	С	

