
ATM SeriesTM




ATM SeriesTM

Overview

ATM Series[™] connectors are a high-performance, cost-effective solution specifically designed for smaller AWG applications, while still maintaining the strengths of the AT Series[™] product line.

The connector design incorporates an integral latching system that ensures a definitive electrical and mechanical connection. Connector housings are manufactured with a thermoplastic material that is not only durable, but has excellent UV resistance, dielectric/mechanical properties and environmentally RoHS compliant. The sealing system is comprised of an internal and rear silicone, multi-sealing perimeter against environmental ingress. Contacts are derived from quality copper alloy to ensure an electrically-reliable connection.

ATM Series™ connectors are compatible with other existing standard products industry-wide.



Features & Benefits

Current Capacity Size 20, 7.5A (max)

Wire Range Size 20 contacts will accept wire ranges of 16 thru 22AWG

Temperature Operating temperature range: -55°C to +125°C at rated current

Dielectric Value Meets or exceeds 1500 volts minimum

Drop Test Shall not become detached or loosened when placed at 750mm and dropped to

concrete eight times

Shock No latch disengagement or discontinuity shall be the result when subjected to 50 g's

in each of three axis (X, Y & Z)

Vibration Continued continuity without degradation to mechanical or physical attributes

following vibration. (max acceleration 20 g's at Sine sweep of 10-2000Hz)

Connector Terminal Reten-

tion

Connector Retention A mated connector subjected to a pulling force by the exiting wire bundle at 89 lbs.

times the number of contacts to a maximum of 356 lbs. applying load for 30 seconds

When subjected to a direct pull, contacts achieve a minimum pull-out force of 89 lbs.

Thermal Shock Subjected to 10 cycles at -55°C to +125°C with no cracking, chipping or other

damage detrimental to the normal operation of the connector

Insulation Resistance 1000 megohms minimum at 25°C

Mating Cycle Durability Following 100 cycles of connection engagement and disengagement, degradation

either mechanical or electrical is not evident

For custom insert configurations, please consult factory



ATM Series™

Features & Benefits, cont.

Contact Millivolt Drop Size 20 (stamped & formed) contacts with 20AWG conductor - 60 mV (solid contact)

drop max; 100 mV (stamped & formed contact) drop max at 7.5A test current

Water Immersion A mated connection, properly wired, placed in an oven at +125°C for 1 hour, then

placed immediately in a depth of water of 1 meter for 4 hours without loss of

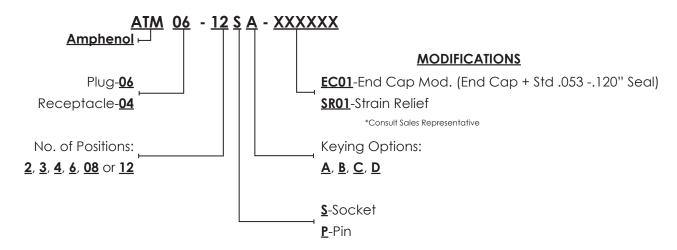
electronic performance

Product Material

Housings Thermoplastic
Seals Silicone Elastomer
Secondary Locks Thermoplastic

Contacts Copper Alloy, Nickel Plated, Gold optional

ATM Series™ Part Numbering Sequence



Plug & Receptacle Body Color Modification

A wide range of standard color options are available for all A SeriesTM product lines. 8 and 12 position plugs and receptacles require special order. For more information, please contact a Sales Representative.

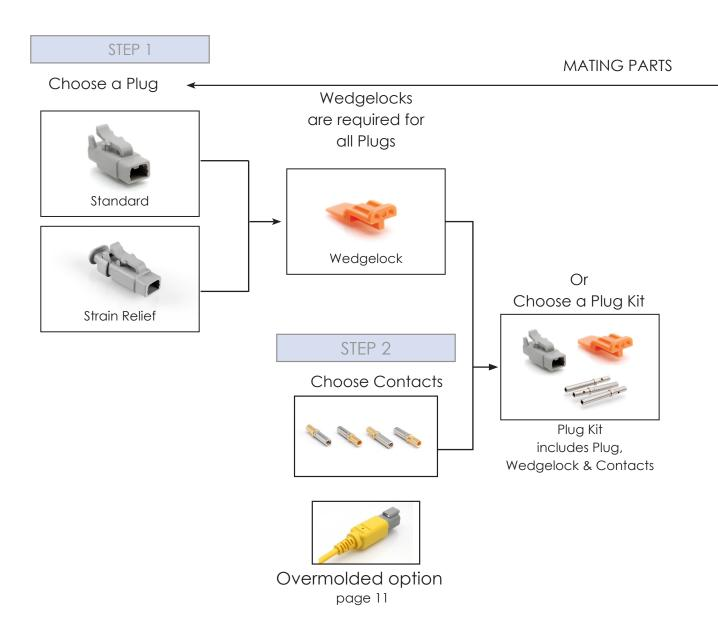
Color	Modification Number
Black	XXXX-XXXX-BLK
White	XXXX-XXXX- WHT
Brown	XXXX-XXXX-BRN
Grey	XXXX-XXXX-GRY

Color	Modification Number
Yellow	XXXX-XXXX- YEL
Green	XXXX-XXXX-GRN
Blue	XXXX-XXXX-BLU
Red	XXXX-XXXX- RED



NOTE: The above modifications (-XXXX) are only a sampling of the options available to our customers. For more information, please contact your Sales Representative.

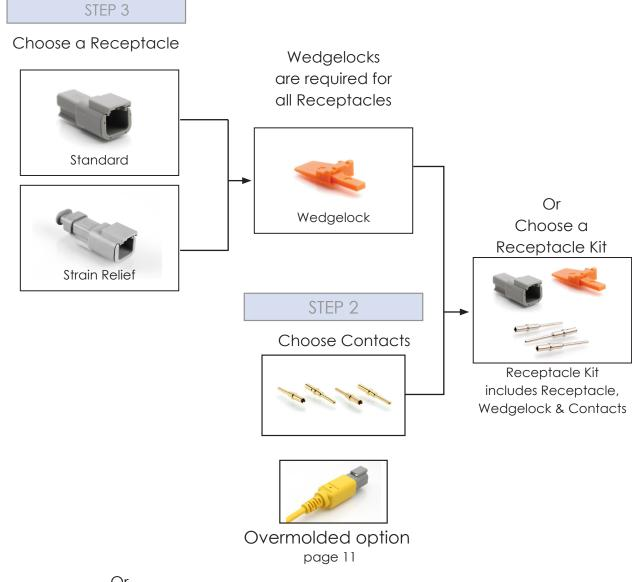
ATM Series[™] Connector Configurations



Need a complete Cable Assembly?

See page 11 or contact the factory for assistance Toll Free: 1-800-394-7732

10111166. 1-000-374-773



Or Choose a Plug & Receptacle Kit



Plug & Receptacle Kit includes Plug, Receptacle, Wedgelock & Contacts



Contact Size	20
Wire Range (AWG)	20-22 AWG
Amperage	7.5

Plug	Part Number	Description		Wedgelock	Part Number	Description
	ATM06-2S	Plug, 2-Way			AWM-2S	Wedgelock Plug, 2-Way
	ATM06-2S- KIT01	2 Socket Plug, Wedge and Contacts Kit				

Receptacle	Part Number	Description		Wedgelock	Part Number	Description
	ATM04-2P	Receptacle, 2-Way			AWM-2P	Wedgelock Receptacle, 2-Way
	ATM04-2P- KIT01	2 Pin Receptacle, Wedge and Contacts Kit			cts Kit	

Plug & Receptacle Kit	Part Number	Description
	ATM2PS-CKIT	2-Way Pin and Socket Plug, Receptacle, Wedge and Contacts Kit

Other Available Options:

Strain Relief Series see page 34 Additional Colors: see page 23 Contacts on page 38 Tools on page 39





Contact Size	20
Wire Range (AWG)	20-22 AWG
Amperage	7.5

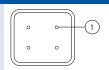
Plug	Part Number	Description		Wedgelock	Part Number	Description
	ATM06-3S	Plug, 3-Way		The state of the s	AWM-3S	Wedgelock Plug, 3-Way
	ATM06-3S- KIT01	3 Socket Plug, Wedge and Contacts Kit				s Kit

Receptacle	Part Number	Description		Wedgelock	Part Number	Description
	ATM04-3P	Receptacle, 3-Way			AWM-3P	Wedgelock Receptacle, 3-Way
	ATM04-3P- KIT01	3 Pin Receptacle, Wedge and Contacts Kit			cts Kit	

Plug & Receptacle Kit Part Number		Description
	ATM3PS-CKIT	3-Way Pin and Socket Plug, Receptacle, Wedge and Contacts Kit

Other Available Options:

Strain Relief Series: see page 34 Additional Colors: see page 23 Contacts on page 38 Tools on page 39



Contact Size	20
Wire Range (AWG)	20-22 AWG
Amperage	7.5

Plug	Part Number	Description	Wedgelock	Part Number	Description
	ATM06-4S	Plug, 4-Way		AWM-4S	Wedgelock Plug, 4-Way
	ATM06-4S- KIT01		4 Socket Plug, Wedge	and Contacts	s Kit

Receptacle	Part Number	Description	Wedgelock	Part Number	Description
	ATM04-4P	Receptacle, 4-Way		AWM-4P	Wedgelock Receptacle, 4-Way
	ATM04-4P- KIT01	4 Pin Receptacle, Wedge and Contacts Kit		cts Kit	

Plug & Receptacle Kit	Part Number	Description
	ATM4PS-CKIT	4-Way Pin and Socket Plug, Receptacle, Wedge and Contacts Kit

Other Available Options:

Strain Relief Series: page 34 Additional Colors: see page 23 Contacts on page 38 Tools on page 39







Contact Size	20
Wire Range (AWG)	20-22 AWG
Amperage	7.5

Plug	Part Number	Description		Wedgelock	Part Number	Description
1109	ATM06-6S	Plug, 6-Way		Wedgelock	AWM-6S	Wedgelock Plug, 6-Way
	ATM06-6S- KIT01		6	Socket Plug, Wedge	and Contacts	s Kit

Receptacle	Part Number	Description		Wedgelock	Part Number	Description
	ATM04-6P	Receptacle, 6-Way			AWM-6P	Wedgelock Receptacle, 6-Way
	ATM04-6P- KIT01	6 Pin Receptacle, Wedge and Contacts Kit		cts Kit		

Plug & Receptacle Kit	Part Number	Description
	ATM6PS-CKIT	6-Way Pin and Socket Plug, Receptacle, Wedge and Contacts Kit

Other Available Options:

Strain Relief Series: see page 34 Additional Colors: see page 23 Contacts on page 38

Tools on page 39





Description

Wedgelock

Plug, 8-Way

Contact Size	20
Wire Range (AWG)	20-22 AWG
Amperage	7.5

Plug	Part Number	Description	Wedgelock	Part Number	
	ATM06-08SA	Plug, 8-Way, A Position*		AWM-8S	W
	ATM06-08SA-KT01		8 Socket Plug, Wedge	and Contacts	s Kit

Receptacle	Part Number	Description		Wedgelock	Part Number	Description
	ATM04-08PA	Receptacle, 8-Way, A Position*			AWM-8P	Wedgelock Receptacle, 8-Way
	ATM04-08PA-KT01	8-Way P		n Receptacle, We	edge and Con	itacts Kit

Plug & Receptacle Kit	Part Number	Description
	ATM8PS-CKIT	8-Way Pin and Socket Plug, Receptacle, Wedge and Contacts Kit

Other Available Options:

Strain Relief Series see page 34 Shrink Boot Adaptor: see page 34 Additional Colors: see page 23 Contacts on page 38

Tools on page 39

*Alternate keying postions available (B,C,D): see page 31



ATM SERIES ALTERNATE POSITION O O O O PLUGS, RECEPTACLES & WEDGELOCKS





Contact Size	20
Wire Range (AWG)	20-22 AWG
Amperage	7.5

Plug	Part Number	Description
	ATM06-08SB	Plug, 8-Way, B Position, Black
	ATM06-08SC	Plug, 8-Way, C Position, Green
	ATM06-08SD	Plug, 8-Way, D Position, Brown

Wedgelock	Part Number	Description
	AWM-8S	Wedgelock Plug, 8-Way

Receptacle	Part Number	Description
	ATM04-08PB	Receptacle, 8-Way, B Position, Black
	ATM04-08PC	Receptacle, 8-Way, C Position, Green
	ATM04-08PD	Receptacle, 8-Way, D Position, Brown

Wedgelock	Part Number	Description
	AWM-8P	Wedgelock Receptacle, 8-Way

Other Available Options: Strain Relief Series see page 34 Additional Colors: see page 23 Contacts on page 38 Tools on page 39

ATM 12 POSITIONS 7.5A



Contact Size	20
Wire Range (AWG)	20-22 AWG
Amperage	7.5

Plug	Part Number	Description		Wedgelock	Part Number	Description
	ATM06-12SA	Plug, 12-Way, A Position*			AWM-12S	Wedgelock Plug, 12-Way
	ATM06-12SA-KT01	12-	·Wc	ay Socket Plug, Wed	ge and Conta	acts Kit

Receptacle	Part Number	Description	Wedgelock	Part Number	Description
	ATM04-12PA	Receptacle, 12-Way, A Position*	THE STATE OF THE S	AWM-12P	Wedgelock Receptacle, 12-Way
	ATM04-12PA-KT01	12 -Wa	y Receptacle, We	dge and Cont	acts Kit

Plug & Receptacle Kit	Part Number	Description
	ATM12PS-CKIT	12-Way Pin and Socket Plug, Receptacle, Wedge and Contacts Kit

Other Available Options:

Strain Relief Series see page 34 Additional Colors: see page 23 Contacts on page 38 Tools on page 39

*Alternate keying postions available (B,C,D): see page 33



ATM SERIES ALTERNATE POSITION PLUGS, RECEPTACLES & WEDGELOCKS



Contact Size	20
Wire Range (AWG)	20-22 AWG
Amperage	7.5

Plug	Part Number	Description
	ATM06-12SB	Plug, 12-Way, B Position, Black
	ATM06-12SC	Plug, 12-Way, C Position, Green
	ATM06-12SD	Plug, 12-Way, D Position, Brown

Wedgelock	Part Number	Description
	AWM-12S	Wedgelock Plug, 12-Way

Receptacle	Part Number	Description
	ATM04-12PB	Receptacle, 12-Way, B Position, Black
	ATM04-12PC	Receptacle, 12-Way, C Position, Green
	ATM04-12PD	Receptacle, 12-Way, D Position, Brown

Wedgelock	Part Number	Description
Wedgelock	AWM-12P	Wedgelock Receptacle, 12-Way

Other Available Options:

Strain Relief Series see page 34 Additional Colors: see page 23 Contacts on page 38 Tools on page 39

ATM SERIES STANDARD PLUG STRAIN RELIEF SERIES

The ATM Strain Relief Series' specifically designed wire cavities protect each individual wire seal, eliminating stress on the rear seal, maintaining IP67 sealing performance regardless of wire bundle direction or improper installation. It is a cost-effective and highly-reliable solution for wire routing, strain relief and sealing issues common in Heavy Duty applications. It ensures a complete environmental seal and necessary strain relief on the production line and in the field.

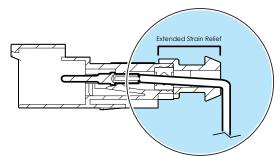
ATM-SR01 has Standard Seals

Plug	Part Number	Description	Wedgelock	Part Number	Description
Carlo Carlo	ATM06-2S-SR01GY	2-Way Plug, Female Connector with Strain Relief		AWM-2S	Wedgelock Plug, 2-Way
	ATM06-3S-SR01GY	3-Way Plug, Female Connector with Strain Relief		AWM-3S	Wedgelock Plug, 3-Way
	ATM06-4S-SR01GY	4-Way Plug, Female Connector with Strain Relief		AWM-4S	Wedgelock Plug, 4-Way
	ATM06-6S-SR01GY	6-Way Plug, Female with Strain Relief		AWM-6S	Wedgelock Plug, 6-Way
	ATM06-08SA-SR1GY	8-Way Plug, Female Connector with A Position Key and Strain Relief			
	ATM06-08SB-SR1BK	Plug, 8-Way, B Position Black, with Strain Relief		20 4444	Wedgelock Plug, 8-Way
	ATM06-08SC-SR1GN	Plug, 8-Way, C Position Green, with Strain Relief		AWM-8S	
	ATM06-08SD-SR1BN	Plug, 8-Way, D Position Brown, with Strain Relief			



ATM SERIES STANDARD PLUG STRAIN RELIEF SERIES

ATM STRAIN RELIEF 7.5A



Plug	Part Number	Description	
	ATM06-12SA-SR1GY	12-Way Plug, Female Connector, A Position Key with Strain Relief	
	ATM06-12SB-SR1BK	Plug, 12-Way, B Position Black, with Strain Relief	
	ATM06-12SC-SR1GN	Plug, 12-Way, C Position Green, with Strain Relief	
	ATM06-12SD-SR1BN	Plug, 12-Way, D Position Brown, with Strain Relief	

Wedgelock	Part Number	Description
	AWM-12S	Wedgelock Plug, 8-Way

ATM SERIES STANDARD RECEPTACLE STRAIN RELIEF SERIES

Receptacle	Part Number	Description	Wedgelock	Part Number	Description
	ATM04-2P-SR01GY	2-Way Receptacle, Male Connector with Strain Relief		AWM-2P	Wedgelock Receptacle, 2-Way
	ATM04-3P-SR01GY	3-Way Receptacle, Male Connector with Strain Relief		AWM-3P	Wedgelock Receptacle, 3-Way
	ATM04-4P-SR01GY	4-Way Receptacle, Male with Strain Relief		AWM-4P	Wedgelock Receptacle, 4-Way
	ATM04-6P-SR01GY	6-Way Receptacle, Male with Shrink Boot Adaptor		AWM-6P	Wedgelock Receptacle, 6-Way
	ATM04-08PA-SR1GY	8-Way Receptacle, Male Connector with A Position Key, with Strain Relief		ANVAL OR	Wedgelock Receptacle, 8-Way
	ATM04-08PB-SR1BK	Receptacle, 8-Way, B Position, Black, with Strain Relief			
	ATM04-08PC-SR1GN	Receptacle, 8-Way, C Position, Green, Strain Relief		AWM-8P	
	ATM04-08PD-SR1BN	Receptacle, 8-Way, D Position, Brown, with Strain Relief			



ATM SERIES STANDARD RECEPTACLE STRAIN RELIEF SERIES

Z
$\overline{}$
\simeq
-
$\overline{}$
S
$\mathcal{O}_{\mathcal{I}}$
04
\simeq
$\overline{\mathbb{Q}}$
\cup
\vdash
$\dot{}$
\mathcal{L}
ш
$\overline{}$
_
$\overline{}$
$\stackrel{\leftarrow}{\sim}$
()
\sim
T)
\sim

Receptacle	Part Number	Description
	ATM04-12PA-SR1GY	12-Way Receptacle, Male Connector with A Position Key with Strain Relief
	ATM04-12PB-SR1BK	Receptacle, 12-Way, B Position, Black, with Strain Relief
	ATM04-12PC-SR1GN	Receptacle, 12-Way, C Position, Green, with Strain Relief
	ATM04-12PD-SR1BN	Receptacle, 12-Way, D Position, Brown, with Strain Relief



