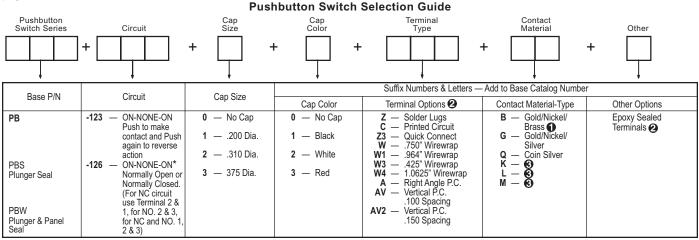


Standard Ordering Table – Pushbutton Switches – Panelmount Maintained and Momentary Action (SPDT)

HOW TO ORDER YOUR DESIGN (Bold Face Type indicates items normally in Distributor Stock) Following the table from left to right, the designer is able to specify the options wanted. The options are described and illustrated on pages 15-16.

To determine a part number select the options desired and fill in the boxes in the selection guides illustrated below.



*Momentary Contact

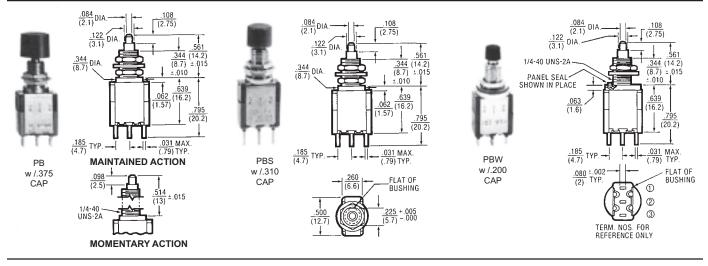
Ratings are 0.4 VA-28 VAC or DC. 2 Epoxy seal standard on all terminal options. Same as B, G and Q respectively except terminals brass with tin nickel alloy over nickel plate. Consult factory for availability

EXAMPLES:

= Maintained (Push-Push) circuit, .375" Black Cap, Solder Lug Terminals, Silver Contacts, 6 Amp Rating and Epoxy Sealed PB-12331ZQ Terminals

PBW-12613CB = Plunger & Panel Seal, Momentary circuit, .200" Red Cap epoxy sealed Printed Circuit Terminals and 50 Millionths Gold over Brass contacts.

APPROXIMATE DIMENSIONS



SPECIFICATIONS

Contact Rating – Letter codes G and Q – 6 amp at 125 VAC, 3 amp at 250 VAC (U.L. recognized, CSA certified) or 6 amp at 28 VDC resistive. Letter codes B and G - 0.5. volt-amp (VA) maximum @ 28 V maximum (AC or DC).

Life Under Load (Resistive)

Alternate Action Suffix - 123; 100,000 make-and break cycles Momentary Action Suffix - 126; 60,000 make-and-break cycles

Initial Contact Resistance - 10 milliohms max. 3 VDC, 100 ma for both silver and gold plated contacts.

Insulation Resistance - 1,000 MBG.

Dielectric Strength - 1,000 volts rms at sea level.

Bushing Strength – 12 pound-inches without physical damage to

switch.	-126	-123
Operating Force	1.5 lb.	1.75 lb.
Pretravel	.043 Max.	.106 Max.
Overtravel	.009 Min.	.008 Min.

MATERIALS

Base (body) — Diallyl Phthalate.

Bushing — Brass, nickel plated.

Clamp (frame) — Stainless steel.

Switching Contacts and Rockers

- Letter Code B gold/nickel/brass
- Letter Code G gold/nickel/silver Letter Code Q Coin silver

Center Terminal

- Letter Codes B, G Gold flash/nickel/brass
- Letter Code Q Silver plated brass.

Hardware

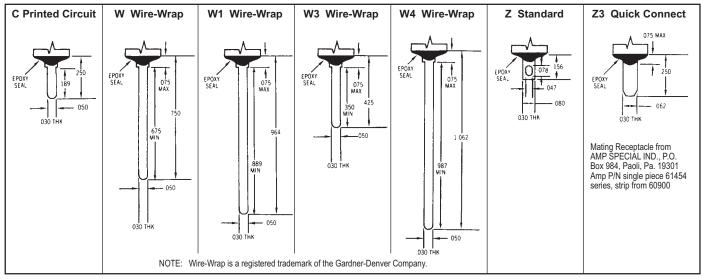
- PB and PBS Series
- (2) W-NU-11 hex nuts
- (1) W-WA-16 internal tooth lockwasher
- **PBW Series**
 - (1) W-NU-11 hex nut
 - (1) W-WA-16 internal tooth lockwasher
 - (1) W-WA-44 neoprene panel seal



MINIATURE SWITCHES

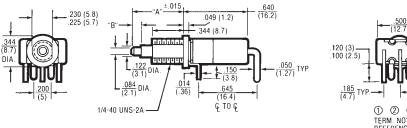
Pushbutton Switches — Panelmount Maintained and Momentary Action (SPDT)

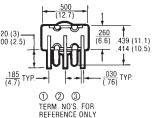
Termination Options



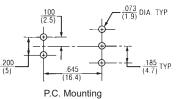
APPROXIMATE DIMENSIONS

PB, PBS, PBW SWITCHES w/"A" TYPE RIGHT ANGLE P.C. TERMINALS





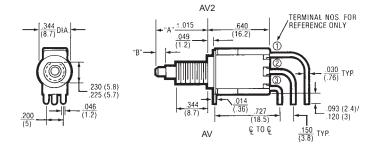
DIM.	PB-123	PB-126
"A"	.561	.514
"B"	.108	.098

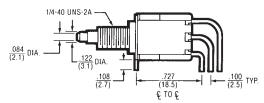


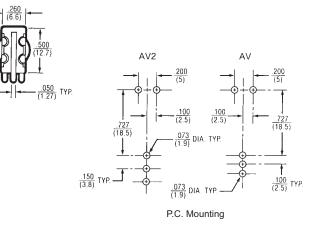
EPOXY SEALED P.C. TERMINALS ARE SUPPLIED AS STANDARD FOR THESE OPTIONS

PB, PBS, PBW SWITCHES w/ "AV" (.100" TERMINAL SPACING) OR "AV2" (.150" TERMINAL SPACING) TYPE VERTICAL P.C. TERMINALS

DIM.	PB-123	PB-126
"A"	.561	.514
"B"	.108	.098



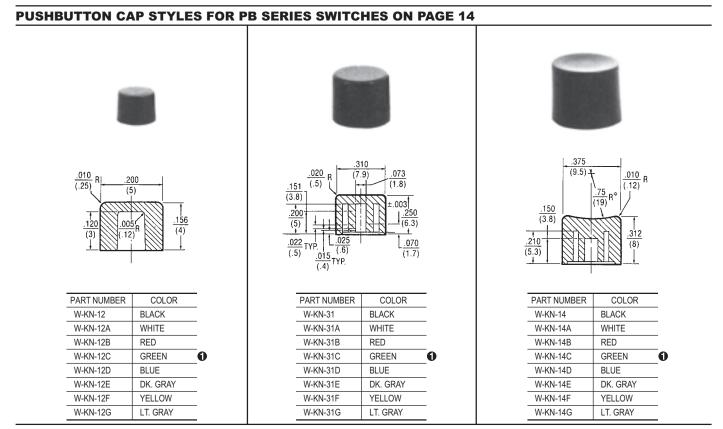




EPOXY SEALED P.C. TERMINALS ARE SUPPLIED AS STANDARD FOR THESE OPTIONS



Pushbutton Switches — Panelmount Maintained and Momentary Action (SPDT)



O Black, white, red are standard. Contact Electroswitch for availability on other colors shown.

DECORATIVE FACENUTS FOR PB SERIES AND PS SERIES

