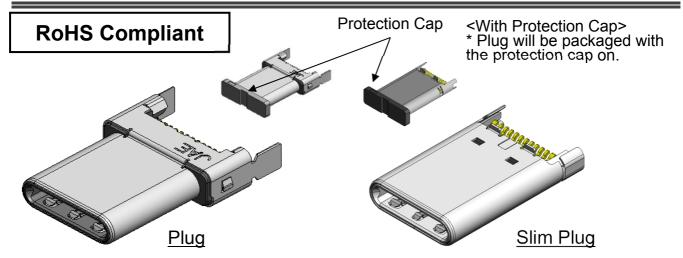




USB Type-C™ Connector DX07 Series Plug

CONNECTOR
MB-0301-3
October 2017



<<Outline>>

The DX07 Series connectors are compatible with the next-generation USB specification "USB Type-CTM" and are expected to become popular as a standard interface for various devices.

Note) USB Type-C™ is a trademark of USB Implementers Forum, Inc.

Features

- ■Compatible with Universal Serial Bus Type-C Specification Release 1.3
- ■Compatible with 10Gbps SuperSpeed Plus communication. (USB 3.1 Gen 2)
- ■Compatible with USB Power Delivery.
- ■Reversible plug makes it possible to insert both ways.
- ■Superior EMI / EMC characteristics.
- ■Design for high mechanical strength.
- ■Superior lock structure with high durability and clear click feeling during mating.
- ■Easy to insert with a smooth "R" on the tip of the mating area of the metal outer shell.

Applicable Markets

Smartphones, tablets, PCs, high-definition camcorders, digital still cameras (single-lens reflex, compact), and others

General Specifications

- ■No. of Contacts: 24 pos.
- ■Contact Resistance: 40mΩ max.(initial)
- ■Dielectric Withstanding Voltage: 100Vrms / 1 minute
- ■Insulation Resistance: 100MΩ (initial)
- ■Rated Current:

Terminal No. A1, A4, A9, A12, B1, B4, B5, B9, B12 are DC 1.25A (maximum),

Others are DC 0.25A

- ■Rated Voltage: 20Vrms
- ■Mating Durability: 10,000 times
- ■Operating Temperature:

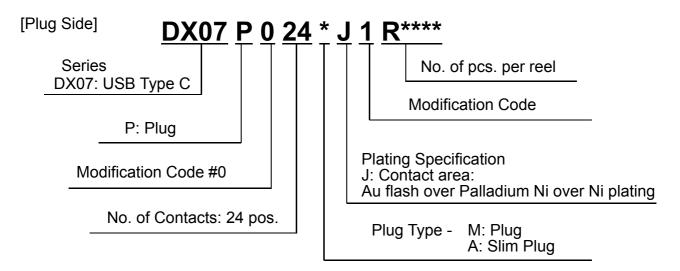
-30 Deg. C to +80 Deg. C

Materials and Finishes

| Component | Material / Finish |
|-----------------|---|
| Contact | Copper alloy / Contact area: Au flash over Palladium Ni over Ni plating Terminal area: Au flash over Ni plating |
| Ground Spring | Stainless steel / nickel plating |
| Friction Lock | Stainless steel / nickel plating |
| Shell | Stainless steel / nickel plating |
| Insulator | Heat resistant resin / Black (Halogen-free) |
| Inner Insulator | Heat resistant resin / Black (Halogen-free) |
| Insulation Tape | Polyimide |
| Protection Cap | Heat resistant resin / Black (Halogen-free) |

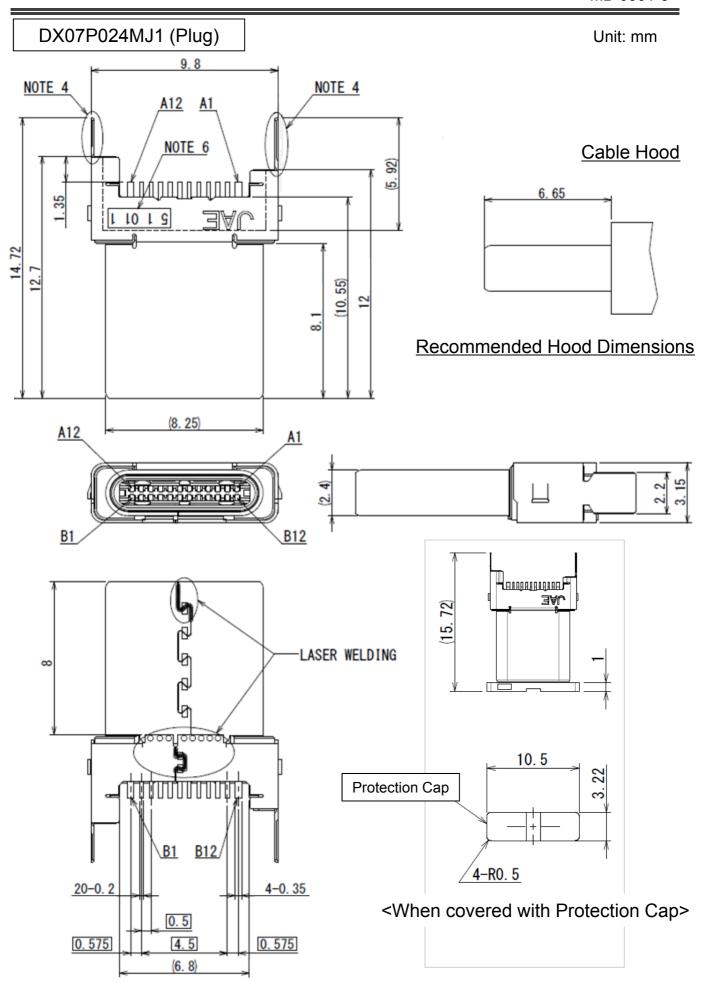
Note) Please refer to the product drawings for more details.

Ordering Information



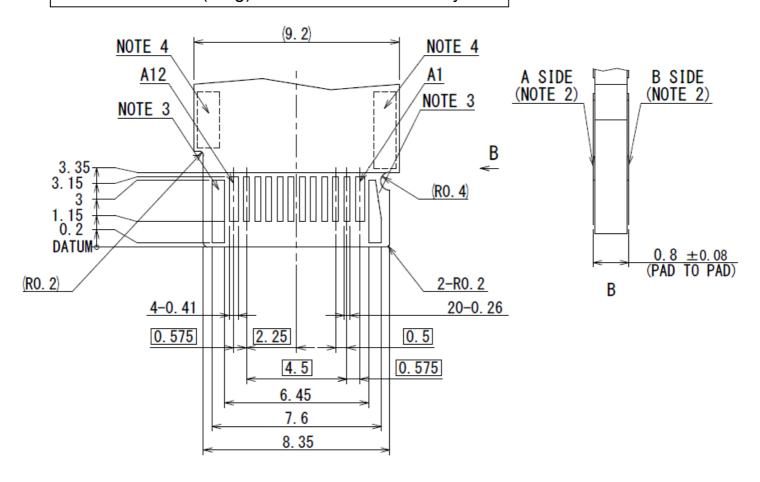
| Plug | Part Number | Drawing No. | Specifications |
|--|------------------------------------|-------------|----------------|
| Plug | DX07P024MJ1 (Individual Connector) | SJ115803 | JACS-30353 |
| | DX07P024MJ1R1500 (Reeled Product) | SJ115804 | |
| Slim Plug | DX07P024AJ1 (Individual Connector) | SJ116680 | |
| | DX07P024AJ1R1500 (Reeled Product) | SJ116681 | |
| Slim Plug Ground Spring Reinforced Product | DX07P024AJ5 (Individual Connector) | SJ118710 | |
| | DX07P024AJ5R1500 (Reeled Product) | SJ118711 | |

Note) Please order in reel units.



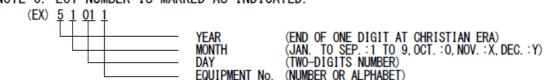
DX07P024MJ1 (Plug) Recommended PCB Layout

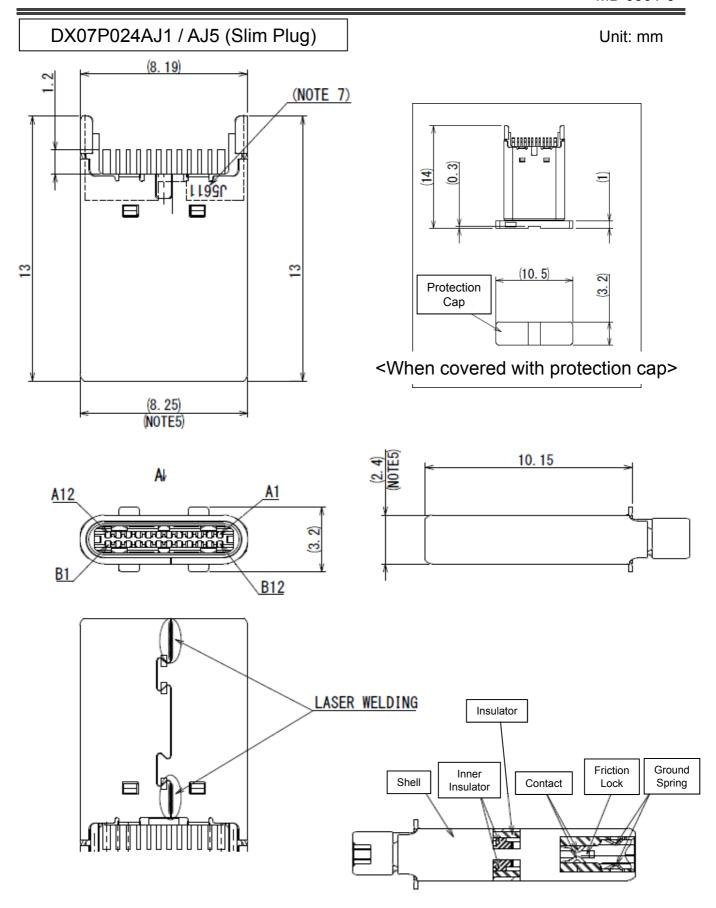
Unit: mm

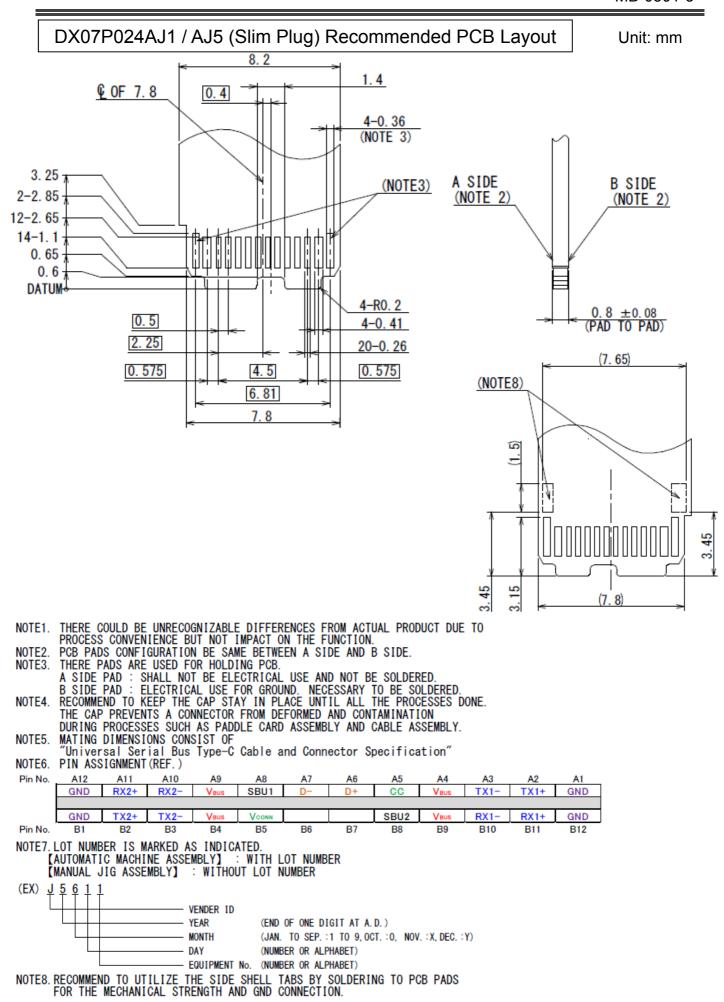


- NOTE 1. THERE COULD BE UNRECOGNIZABLE DIFFERENCES FROM ACTUAL PRODUCT DUE TO PROCESS CONVENIENCE BUT NOT IMPACT ON THE FUNCTION.
- PCB PADS CONFIGURATION BE SAME BETWEEN A SIDE AND B SIDE.
- NOTE 3. THERE PADS BE WHERE A CONNECTOR HOLDS PCB. SHALL NOT BE ELECTRICAL USE NOT SOLDERED.
- NOTE 4. RECOMMEND TO UTILIZE THE SIDE SHELL TABS BY SOLDERING TO PCB PADS FOR THE MECHANICAL STRENGTH.
- NOTE 5. RECOMMEND TO KEEP THE CAP STAY IN PLACE UNTIL ALL THE PROCESSES DONE. THE CAP PREVENTS A CONNECTOR FROM DEFORMED AND CONTAMINATION DURING PROCESSES SUCH AS PADDLE CARD ASSEMBLY AND CABLE ASSEMBLY.

 NOTE 6. LOT NUMBER IS MARKED AS INDICATED.







Notice:

- 1. The values specified in this brochure are only for reference. The products and their specifications are subject to change without notice. Contact our sales staff for further information before considering or ordering any of our products. For purchase, a product specification must be agreed upon.
- 2. Users are requested to provide protection circuits and redundancy circuits to ensure safety of the equipment, and sufficiently review the suitability of JAE's products to the equipment.

3. The products presented in this brochure are designed for the uses recommended below. We strongly suggest you contact our sales staff when considering use of any of the products in any other way than the recommended applications or for a specific use that requires an extremely high reliability.

- (1) Applications that require consultation:(i) Please contact us if you are considering use involving a quality assurance program that you specify or that is peculiar to the industry, such as:

Automotive electrical components, train control, telecommunications devices (mainline), traffic light control, electric power, combustion control, fire prevention or security systems, disaster prevention equipment, etc.

(ii) We may separately give you our support with a quality assurance program that

you specify, when you think of a use such as:

Aviation or space equipment, submarine repeaters, nuclear power control systems, medical equipment for life support, etc.

(2) Recommended applications include:

Computers, office appliances, telecommunications devices (terminals, mobile units), measuring equipment, audiovisual equipment, home electric appliances, factory automation equipment, etc.

Japan Aviation Electronics Industry, Limited

Product Marketing Division

Aobadai Building, 3-1-19, Aobadai, Meguro-ku, Tokyo 153-8539

Phone: +81-3-3780-2882 FAX: +81-3-3780-2946

* The specifications in this brochure are subject to change without notice. Please contact JAE for information.