



### 3-terminal filters

For power line

**ACH** series

# ACH32C type

ACH32C

[1206 inch]\*

\* Dimensions Code JIS[EIA]



# The products in this catalog will be or have been stopped production

Discontinue Issue Date	Nov 15, 2017
Last Purchase Order Date	Mar. 29, 2019
Last Shipment Date	Oct. 31, 2019

Please refer to our Web site about replacement information.

### REMINDERS FOR USING THESE PRODUCTS

Before using these products, be sure to request the delivery specifications.

### SAFETY REMINDERS

Please pay sufficient attention to the warnings for safe designing when using these products.

### **⚠** REMINDERS The storage period is less than 12 months. Be sure to follow the storage conditions (Temperature: 5 to 40°C, Humidity: 10 to 75% RH or less). If the storage period elapses, the soldering of the terminal electrodes may deteriorate. On not use or store in locations where there are conditions such as gas corrosion (salt, acid, alkali, etc.). Before soldering, be sure to preheat components. The preheating temperature should be set so that the temperature difference between the solder temperature and chip temperature does not exceed 150°C. Soldering corrections after mounting should be within the range of the conditions determined in the specifications. If overheated, a short circuit, performance deterioration, or lifespan shortening may occur. When embedding a printed circuit board where a chip is mounted to a set, be sure that residual stress is not given to the chip due to the overall distortion of the printed circuit board and partial distortion such as at screw tightening portions. Self heating (temperature increase) occurs when the power is turned ON, so the tolerance should be sufficient for the set thermal design. Carefully lay out the coil for the circuit board design of the non-magnetic shield type. A malfunction may occur due to magnetic interference. Use a wrist band to discharge static electricity in your body through the grounding wire. On not expose the products to magnets or magnetic fields. One not use for a purpose outside of the contents regulated in the delivery specifications.

The products listed on this catalog are intended for use in general electronic equipment (AV equipment, telecommunications

equipment, home appliances, amusement equipment, computer equipment, personal equipment, office equipment, measurement

The products are not designed or warranted to meet the requirements of the applications listed below, whose performance and/or quality require a more stringent level of safety or reliability, or whose failure, malfunction or trouble could cause serious damage to

If you intend to use the products in the applications listed below or if you have special requirements exceeding the range or conditions

(1) Aerospace/Aviation equipment

society, person or property.

(2) Transportation equipment (cars, electric trains, ships, etc.)

equipment, industrial robots) under a normal operation and use condition.

- (3) Medical equipment
- (4) Power-generation control equipment

set forth in the each catalog, please contact us.

- (5) Atomic energy-related equipment
- (6) Seabed equipment
- (7) Transportation control equipment

- (8) Public information-processing equipment
- (9) Military equipment
- (10) Electric heating apparatus, burning equipment
- (11) Disaster prevention/crime prevention equipment
- (12) Safety equipment
- (13) Other applications that are not considered general-purpose applications

When designing your equipment even for general-purpose applications, you are kindly requested to take into consideration securing protection circuit/device or providing backup circuits in your equipment.



### 3-terminal filters

### For power line

Product compatible with RoHS directive
Halogen-free
Compatible with lead-free solders

# Overview of ACH32C type


### FEATURES

- T-type EMC filter that can be used for high-current circuits.
- Achieve excellent attenuation characteristics by using it for circuits with stable grounds.
- Oboes not require mounting space due to vertical mounting design, making it perfect for high-density circuits
- Oguaranteed temperature range is -40 to +125°C, so it can be used under severe environmental conditions.
- Use this product under reflow soldering conditions.

#### APPLICATION

- O HE devices (TVs, VTRs, CD players, electronic musical instruments, PCs, etc.)
- OA equipment (Computers, terminals, facsimiles, etc.)
- FA equipment (Robots, NC machine tools, process controllers, etc.)
- AE equipment (Car navigation systems, etc.)

#### PART NUMBER CONSTRUCTION



### ■ OPERATING TEMPERATURE RANGE, PACKAGE QUANTITY, PRODUCT WEIGHT

	Temperat	ture range	Package quantity	Individual weight
Туре	Operating	Storage **		
	temperature (°C)	temperature*	(pieces/reel)	(mg)
ACH32C	-40 to +125	-40 to +125	2,000	70

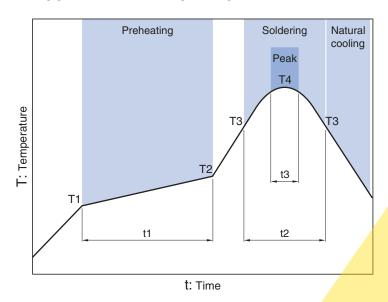
<sup>\*</sup> The Storage temperature range is for after the circuit board is mounted.

OROHS Directive Compliant Product: See the following for more details.https://product.tdk.com/info/en/environment/rohs/index.html

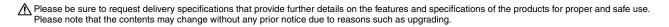
O Halogen-free: Indicates that CI content is less than 900ppm, Br content is less than 900ppm, and that the total CI and Br content is less than 1500ppm.



### ■ RECOMMENDED REFLOW PROFILE

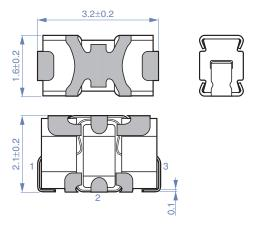


Preheati	ing		Soldering	9		Peak	1
Temp.		Time	Temp.	Time		Temp.	Time
T1	T2	t1	Т3	t2		T4	t3
150°C	180°C	60 to 120s	230°C	30 to 60s	3	250 to 260°C	10s max.



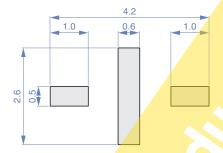


### ■SHAPE & DIMENSIONS



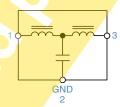
Dimensions in mm

### ■ RECOMMENDED LAND PATTERN



Dimensions in mm

### **CIRCUIT DIAGRAM**



• No polarity

A Please be sure to request delivery specifications that provide further details on the features and specifications of the products for proper and safe use. Please note that the contents may change without any prior notice due to reasons such as upgrading.



### ■ ELECTRICAL CHARACTERISTICS

#### **CHARACTERISTICS SPECIFICATION TABLE**

Rated voltage	Rated current	Insulation resistance	DC resistance	Insertion loss	Frequency bandwidth	Part No.
(V)max.	(A)max.	(M $\Omega$ )min.	(m $\Omega$ )max.	(dB)min.	(MHz)	
50	6	100	2	15	2000 to 6000	ACH32C-100-T001
50	6	100	2	15	1300 to 2500	ACH32C-220-T001
50	6	100	2	15	650 to 2500	ACH32C-470-T001
50	6	100	2	20	450 to 1300	ACH32C-101-T001
50	6	100	2	20	200 to 800	ACH32C-331-T001
50	6	100	2	25	100 to 350	ACH32C-102-T001
50	6	100	2	25	55 to 300	ACH32C-222-T001
50	6	100	2	25	30 to 200	ACH32C-103-T001
50	6	100	2	25	10 to 300	ACH32C-333-T001
50	6	100	2	25	3.5 to 200	ACH32C-104-T001

### $\bigcirc \ \text{Measurement equipment}$

Measurement item	Product No.	Manufacturer
Insertion loss	E5071B	Keysight Technologies
DC resistance	4338A	Keysight Te <mark>chnologies</mark>
Insulation resistance	4339A	Keysight Technologies

<sup>\*</sup> Equivalent measurement equipment may be used.

#### ☐ INSERTION LOSS VS. FREQUENCY CHARACTERISTICS



Product No. Manufacturer

E5071B Keysight Technologies

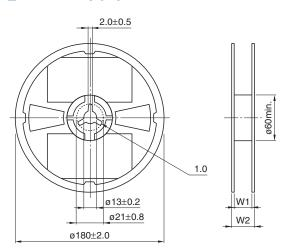
<sup>\*</sup> Equivalent measurement equipment may be used.

Mease be sure to request delivery specifications that provide further details on the features and specifications of the products for proper and safe use. Please note that the contents may change without any prior notice due to reasons such as upgrading.



### **■PACKAGING STYLE**

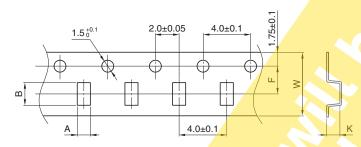
#### **REEL DIMENSIONS**



Type W1 W2
ACH32C 9±0.3 13+1.4

Dimensions in mm

#### **TAPE DIMENSIONS**



Dimensions in mm

Type	Α	В	F	W	K
ACH32C	1.9±0.1	3.5±0.1	3.5±0.05	8.0±0.2	2.3±0.1



Dimensions in mm

A Please be sure to request delivery specifications that provide further details on the features and specifications of the products for proper and safe use. Please note that the contents may change without any prior notice due to reasons such as upgrading.