

FIG 5 -N: POLARIZED NOTCH BODY [DIFFERENT AS SHOWN, OTHERWISE SAME AS FIG. 1] (ONLY AVAILABLE FOR -LC OPTION)

NOT RELEASED FOR PRODUCTION


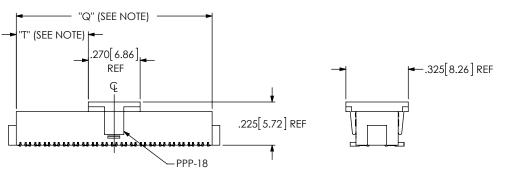
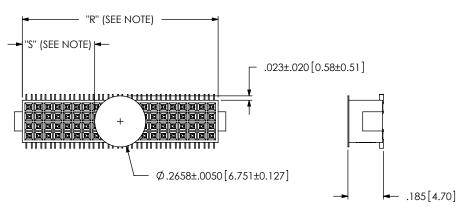


FIG 3 -P: PICK AND PLACE PAD [USE PPP-18]



NOTE: "Q" = USE MEASURED DIMENSION (REF) "T" = $(("Q" - .270[5.72]) / 2) \pm .020[.51]$

FIG 4 -K: POLYAMIDE FILM PAD [USE K-500-300]



NOTE: "R" = USE MEASURED DIMENSION (REF) "S" = (("R" - .2658[6.751]) / 2) ±.020[.51]

PROPRIETARY NOTE

THIS DOCUMENT CONTAINS INFORMATION CONFIDENTIAL AND PROPRIETARY TO SAMTEC, INC. AND SHALL NOT BE REPRODUCED OR TRANSFERRED TO OTHER DOCUMENTS OR DISCLOSED TO OTHERS OR LISED FOR ANY PURPOSE OTHER THAN THAT WHICH IT WAS OBTAINED WITHOUT THE EXPRESSED WRITTEN CONSENT OF SAMTEC, INC.

DO NOT SCALE DRAWING

SHEET SCALE: 2:1



520 PARK EAST BLVD, NEW ALBANY, IN 47150 PHONE: 812-944-6733 FAX: 812-948-5047 e-Mail: info@SAMTEC.com code: 55322

DESCRIPTION

.050 QUAD ROW ROLC ASSEMBLY

ROLC-1XX-XX-XX-Q-XX-X SHEET 2 OF 2

\DWG\MISC\MKTG\ROLC-1XX-XX-XX-Q-XX-X-MKT.SLDDRW

BY: DEAN P 2/20/1999