



POWER<sup>®</sup> (EXTreme **STRIP** / **Ten60** 



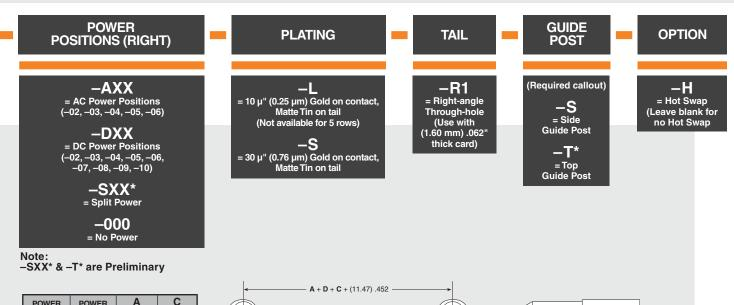
## **RIGHT-ANGLE POWER/SIGNAL HEADER**



## WWW.SAMTEC.COM

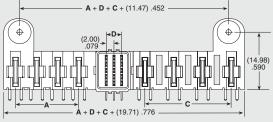
All parts within this catalog are built to Samtec's specifications. Customer specific requirements must be approved by Samtec and identified in a Samtec customer-specific drawing to apply.



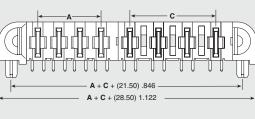


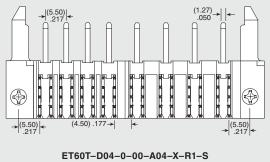
POWER POSITIONS (LEFT)	POWER POSITIONS (RIGHT)	Α	С
		DC POWER	AC POWER
-02	-02	(5.50) .217	(7.50) .295
-03	-03	(11.00) .433	(15.00) .591
-04	-04	(16.50) .650	(22.50) .886
-05	-05	(22.00) .866	(30.00) 1.181
-06	-06	(27.50) 1.083	(37.50) 1.476
-07	-07	(33.00) 1.299	N/A
-08	-08	(38.50) 1.516	N/A
-09	-09	(44.00) 1.732	N/A
-10	-10	(49.50) 1.949	N/A

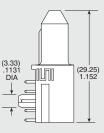
SIGNAL POSITIONS PER ROW (3 Row)	В	SIGNAL POSITIONS PER ROW (5 Row)	D
-08	(17.78) .700	-01	N/A
		-02	(2.00) .079
		-03	(4.00) .157
		-04	(6.00) .236
		-05	(8.00) .315
		-06	(10.00) .394
		-07	(12.00) .472
		-08	(14.00) .551



ET60T-D04-5-03-A04-X-R1-T







(0.64) .025 SQ→||←

Due to technical progress, all designs, specifications and components are subject to change without notice.

All parts within this catalog are built to Samtec's specifications.

Customer specific requirements must be approved by Samtec and identified in a Samtec customer-specific drawing to apply.