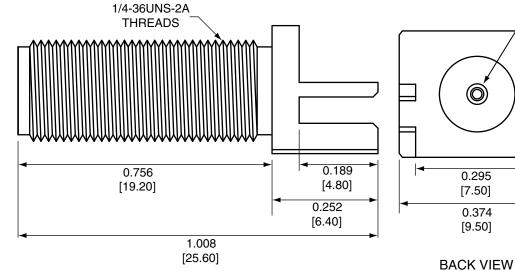
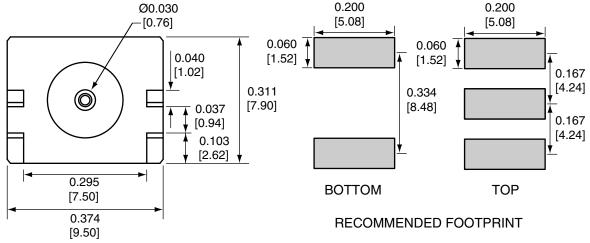
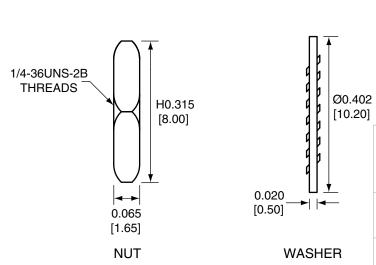
Description	Material	Finish
Body	Brass	Nickel
Socket	Be Cu	Gold
Insulation	PTFE	N/A
Nut	Brass	Nickel
Washer	Brass	Nickel

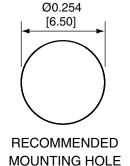
	revisions		
REV	DESCRIPTION	DATE	APPV
В	Updated footprint and dimensions; Added new title block	29-JUN-12	ВРМ
С	Updated footprint dimensions; Updated note 3	10-DEC-15	SAH





SIDE VIEW





NOTES: (UNLESS OTHERWISE SPECIFIED)

TITLE:

- 1. ALL DIMENSIONS ARE IN INCHES [mm].
- 2. DIMENSIONS APPLY AFTER FINISHING.
- 3. MANUFACTURE TO BE COMPLIANT WITH EU ROHS DIRECTIVE, USE MATERIALS THAT DO NOT CONTAIN REACH SUBSTANCES OF VERY HIGH CONCERN >1000ppm, AND USE DRC CONFLICT-FREE SOURCED MATERIALS.
- SAFETY BREAK ALL SHARP CORNERS AND EDGES .02 MAXIMUM.

WARNING: THIS DRAWING CONTAINS PROPRIETARY INFORMATION THAT IS THE SOLE PROPERTY OF LINX TECHNOLOGIES, AND SHALL BE TREATED AS SUCH. NO DISCLOSURE OR REPRODUCTION OF THIS DOCUMENT IS PERMITTED, IN WHOLE OR IN PART, WITHOUT THE EXPRESS WRITTEN PERMISSION OF LINX TECHNOLOGIES OR ITS DESIGNATED AGENTS.

MATERIAL: TOLERANCES: PROJECTION: .020 [0.50]-.200 [5.00]=±.008 [0.20] .200 [5.00]-1.200 [30.00]=±.016 [0.40] FINISH:

4.75 [120.0]-4.75 [120.0]=±.024 [0.60] ANGLES: ±1° SIZE DWG. NO. DRAWN: B.MURPHY DT: 29-JUN-12

ENGR: S.HOGAN

SMA FEMALE EDGE MOUNT FOR 0.031" THICK BOARD, EXTENDED

REV CONSMA003.031-L C DT: 29-JUN-12 SCALE: 2:1 DO NOT SCALE DRAWING SHEET 1 OF 1

159 ORT LANE

MERLIN, OR 97532