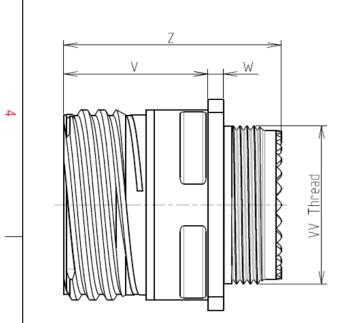
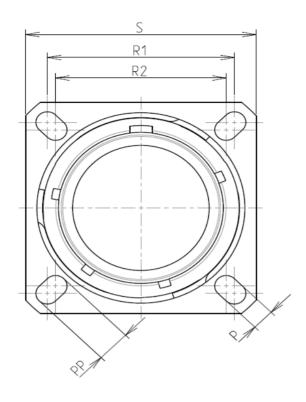
T	۵	нт – – – – – – – – – – – – – – – – – – –	m	0







LAYOUT SHOWN AS

Keying Shown as example

BASIC SERIES:

SHELL SIZE : 17

PLATING : S = Nickel

Н

SHELL TYPE : Square Flange Receptacle

CONTACT TYPE : Standard Crimp Contact

ယ

-Standard : Based on MIL-DTL-38999 Series III

-Shell Material : Stainless Steel -Shell Plating : Nickel -Insulator : Thermoplastic -Contacts : Copper Alloy : Silicon Elastomer -Seals & Grommet \sim -Contact Plating : Gold over copper Alloy 0.8µm minimum -Durability : 500 Mating cycles -Delivered with Souriau contacts and Accessories -Temperature Range : -65°C to +200°C -Salt Spray : 500 hours -Mass : 71.89 g ± 10%

8D 0

G

17

S

08

В

F

Ν

Dim	Nominal
Р	3.25±0.2
PP	4.93±0.2
R1	26.97
R2	24.61
S	33.3±0.3
V	20.83+0/-1.25
W	2.1/2.5
Z	31.5 Max
VV THREAD	M25x1-6g

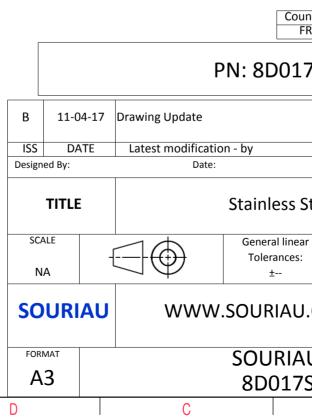
ORIENTATION : N

CONTACT LAYOUT : 17-08

CONTACT TYPE : SOCKET(500 Matings)

Е

SOURIAU shall not be liable for a due to a use of the Products the Specifications issued by either (professional recommend



IR Not Listed 2 7S08BN MOD N° CUSTOMER DRAWING Steel Receptacle 8D series Ir NPRDS / PROJECT 859 1						
SEXAMPLE 3 any non-conformity or damage which does not comply with ro of the Parties or by a third party dation, technical notice.) 2 Intry Jurisdiction & Control List 2 TSO8BN MOD N° 2 Steel Receptacle 8D series MOD N° 1 Torman Strand Product or communicated without permission 1 1 JUDRG N° SHEET 1/2		Ξ		А		
any non-conformity or damage which does not comply with r of the Parties or by a third party dation, technical notice.) Intry Jurisdiction & Control List R Not Listed 7508BN CUSTOMER DRAWING Steel Receptacle 8D series r NPRDS / PROJECT 859 COM This document is the property of SOURIAU it must not be reproduced or communicated without permission U DRG N° SHEET 1/2	ſ		9			4
any non-conformity or damage which does not comply with r of the Parties or by a third party dation, technical notice.) Intry Jurisdiction & Control List R Not Listed 7508BN CUSTOMER DRAWING Steel Receptacle 8D series r NPRDS / PROJECT 859 COM This document is the property of SOURIAU it must not be reproduced or communicated without permission U DRG N° SHEET 1/2						
which does not comply with or of the Parties or by a third party dation, technical notice.) antry Jurisdiction & Control List R Not Listed 2 7S08BN MOD N° CUSTOMER DRAWING Steel Receptacle 8D series MOD N° Steel Receptacle 8D series This document is the property of SOURIAU it must not be reproduced or communicated without permission AU DRG N° SU DRG N°	S EX4	AMPLE				3
R Not Listed 2 7S08BN MOD N° Steel Receptacle 8D series or NPRDS / PROJECT 859 859 I.COM This document is the property of SOURIAU it must not be reproduced or communicated without permission U DRG N° SHEET 1/2	whic er of t	ch does not co he Parties or b	mply with by a third part	ÿ		
MOD N° CUSTOMER DRAWING Steel Receptacle 8D series In NPRDS / PROJECT 859 Image: Source of the series Image: Source of the series <t< td=""><td>intry R</td><td>Jurisd</td><td></td><td>rol List</td><td></td><td>2</td></t<>	intry R	Jurisd		rol List		2
CUSTOMER DRAWING Steel Receptacle 8D series NPRDS / PROJECT 859 This document is the property of SOURIAU SOURIAU It must not be reproduced or communicated without permission SUBBN-C	7S(D8BN				
CUSTOMER DRAWING Steel Receptacle 8D series NPRDS / PROJECT 859 This document is the property of SOURIAU SOURIAU It must not be reproduced or communicated without permission SUBBN-C						
Steel Receptacle 8D series INPRDS / PROJECT 859 I.COM This document is the property of SOURIAU it must not be reproduced or communicated without permission SUBRET 1/2			CUSTOME		MOD N°	
859 This document is the property of SOURIAU it must not be reproduced or communicated without permission U DRG N° SHEET S08BN-C 1/2	Stee					
This document is the property of SOURIAU it must not be reproduced or communicated without permission 1 UDRG N° SHEET 1/2	ar	NPRDS / PROJECT				
SOURIAU it must not be reproduced or communicated without permission U DRG N° S08BN-C						1
S08BN-C 1/2	.COM SOURIAU it must not be reproduced or					
D I A	508	_		٨	1/2	J
		D		A		

		۵	гт –	m		0	
		Contact Layout					Panel Cutor
4	-x ($ \begin{array}{c} $			2	SQUARE FLANGE RECEPTACLE (TYPE 0) REAR MOUNTING	
_	Conta position A B C C	Contacts (Insert arrangement 17-8) Location X-axis (mm) Y-axis (mm) +.000 (0.00) +.236 (5.99) +.128 (3.25) +.086 (2.18) +.230 (5.84) 078 (1.98) +.094 (2.39) 216 (5.49)				Max. thickness panel for receptacle: Typ	Ø⊺ rpe 0: front mot
ω	size no. cor	094 (2.39) 216 (5.49) 230 (5.84) 078 (1.98) 128 (3.25) +.086 (2.18) +.000 (0.00) 052 (1.32) her of tacts Size Service contact rating location 8 16 II				Dim ØA ØAA R1 ØT	
						SOURIAU shall not be lia due to a use of the P the Specifications issued I (professional rec	Products wh by either o
N						PN: 8	Countr FR SD017
_					B 11-04-1 ISS DATE Designed By:	.7 Drawing Update Latest modification - by Date:	
_					TITLE SCALE NA		eral linear lerances:
					SOURIA		
					A3	80	URIAU
	Н	G	F	E	D	C	

